

LITHIUM GASOLINE





\*\*\*

**Snow tank volume 1 m<sup>3</sup> / compacted 1.25 m<sup>3</sup>** (35.3 ft<sup>3</sup> / compacted 44.2 ft<sup>3</sup>)



Water tank volume 340 I (89.8 gal)



Blade width 1,400 mm (55 1/8 in)







# PERFECT FOR YOUR EVENT

Sporting events, ice skating at the Christmas market, in the town square or in front of your family hotel: Mobile ice rinks are the up and coming trend. With the compact WM Pinguino, cleaning and caring for smaller ice surfaces is a breeze: Perfect ice quality, and great fun guaranteed!



Tobogganing World Cup Deutschnofen 2019



WM Pinguino Dreams on Ice

"Agile, comfortable to use and outstanding ice resurfacing: With the WM Pinguino, we create the perfect ice conditions for our events!"



Raphael Fink Pond Hockey Championship Ritten / Italy





## HIGHLIGHT

# THE DRIVER SITS UP FRONT

Hop on and zoom off! The driver sits up front on the WM Pinguino, just like in a normal car. This makes work operations considerably easier, even for inexperienced users. The frontal seating position guarantees you a clear, all-round view and makes manoeuvring extremely simple. That means enhanced safety for people, vehicle and the venue.



WIDE FIELD OF VISION 
COMFORTABLE SEATING POSITION
EASE OF USE







## HIGHLIGHT

# BLADE CHANGE? JUST LIFT AND CHANGE!

Blade changing is quick and easy, and the planing unit doesn't even need to be disengaged. Simply lift the planing unit, remove the blade, and you're done! Whenever the need arises the blade can be changed quickly and easily in just a few simple steps with no effort whatsoever, guaranteeing you a higher quality of ice throughout the season – to the immense joy of all skaters!



- EASY, QUICK AND PRECISE
  - LOW INJURY RISK
- CONSISTENTLY HIGH ICE QUALITY

### ICE RESURFACING



The WM Pinguino planes the ice like a large-scale pro guaranteeing top-quality ice surfacing even on mobile ice rinks, while the brushes (optional) ensure perfectly smooth edges. 340 LITRES (89.8 GALLONS) WATER

## LIGHTING



The combination of LED lighting and high-performance side lights guarantees optimum visibility at all times.

ENERGY EFFICIENT

### MAINTENANCE



All areas of the vehicle are easily accessible, with no dismantling required. Maintenance is quick and inexpensive. Minimum operating and maintenance costs. EASILY ACCESSIBLE

## TRANSPORT



On to your next event? The low-weight WM Pinguino is fitted with lifting pockets for ease of transportation by forklift or trailer.

EASE OF TRANSPORTATION

## LITHIUM

## FACTS & FIGURES



Asynchronous motor
10 kW
BlueLi 80V – 100Ah
3 kW
230V / 50Hz
ca. 1h 10 min.
ca. 2h 40 min.
1,250 kg (2,755 lbs) – basic outfit
<b>340 I</b> (89.8 gal)
1 m³ (35.3 ft <sup>3</sup> ) –
compacted 1.25 m <sup>3</sup> (44.2 ft <sup>3</sup> )

## INCLUDED IN DELIVERY







Water connector



Fuse set



Set ABS

fastening material

2 rubber mats







Operating instructions



Cross-key with nut



Laceration-proof safety gloves



Grindstone



Online spare parts catalogue



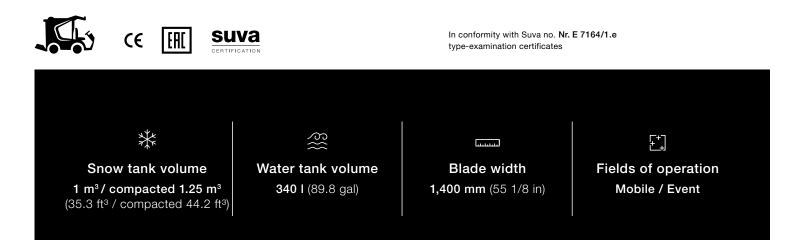
12

## STANDARD EQUIPMENT

Transmission	Continuously adjustable
	hydraulic four-wheel drive
Axles	Single wheel drive
Steering	Hydraulic
Footbrake	Hydraulic
Parking brake	Mechanical parking brake
	on rear wheels
Hydraulic system	18 cm <sup>3</sup> (0.004 gpm) axial piston pump
	for drive, 6 cm3 (0.0013 gpm) work units +
	cylinder movements,
	4.4 cm <sup>3</sup> (0.0001 gpm) steering
Diameter of	vertically ø 175 mm (6 7/8 in)
screw conveyors	horizontally ø 170 mm (6 5/8 in)
Tires	5.00R12 83/81P
	2 rows of spikes
Wheel rims	12" x 5" with hubcaps

All-wheel drive
Parking brakes
2 board guide rollers
Watertank-snowbin made of stainless steel
Spring suspended drivers seat
Horn
Easily accessible engine compartment (tiltable drivers
seat, hydraulically tiltable snowtank)
Hydraulic power steering
2 hydraulically powered screw conveyors
Hydraulic carriage pressure system
Hydraulic opening and closing of snow bin cover
Manual blade adjustment
Tiltable planing device for easy, safe blade changing
Tiltable operator's platform (2 positions)
1 blade
1 towel
Coope of delivery act

Scope of delivery set





Engine	Honda GX690RH, 2 cylinder 688 cm <sup>3</sup> (41.9 in <sup>3</sup> )
Power	16.5 kW / 22.1 HP - 3,600 rpm
Weight when empty	1,100 kg (2,425 lbs) – basic outfit
Water tank	<b>340</b> I (89.8 gal)
Snow tank	1 m <sup>3</sup> (35.3 ft <sup>3</sup> ) – compacted 1.25 m <sup>3</sup> (44.2 ft <sup>3</sup> )
Fuel tank	15 I (4 gal)

FACTS & FIGURES

## INCLUDED IN DELIVERY





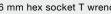
1 blade in transport sheath





2 rubber mats







Operating instructions



Cross-key with nut



parts catalogue





safety gloves

Grindstone

Laceration-proof



Water connector

Fuse set

Towel felt



Set ABS fastening material



Online spare



14

## STANDARD EQUIPMENT

Transmission	Continuously adjustable
	hydraulic four-wheel drive
Axles	Single wheel drive
Steering	Hydraulic
Footbrake	Hydraulic
Parking brake	Mechanical parking brake
	on rear wheels
Hydraulic system	18 cm <sup>3</sup> (0.004 gpm) axial piston pump
	for drive, 6 cm <sup>3</sup> (0.0013 gpm) work units +
	cylinder movements,
	4.4 cm <sup>3</sup> (0.0001 gpm) steering
Diameter of	vertically ø 175 mm (6 7/8 in)
screw conveyors	horizontally ø 170 mm (6 5/8 in)
Tires	5.00R12 83/81P
	2 rows of spikes
Wheel rims	12" x 5" with hubcaps

All-wheel drive
Parking brakes
2 board guide rollers
Watertank-snowbin made of stainless steel
Spring suspended drivers seat
Horn
Easily accessible engine compartment (tiltable drivers
seat, hydraulically tiltable snowtank)
Hydraulic power steering
2 hydraulically powered screw conveyors
Hydraulic carriage pressure system
Hydraulic opening and closing of snow bin cover
Manual blade adjustment
Tiltable planing device for easy, safe blade changing
Tiltable operator's platform (2 positions)
1 blade
1 towel
Scope of delivery set

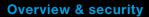


## OPTIONALS


#### Wash systems



Screw conveyor wash system vertical











## Brush





**Dasher board processing** 



Side mirrors front left & right



Rear-view camera



Protective guard for board guide rollers

#### Comfort



Hydraulic blade adjustment



Slide extension



Water tank signage



Conveyor screw overload warning system



Acquastop valve with time relay

Lighting





Front and working lights Flash

Flashing warning light



Custom wrap 4c digital print

#### Service

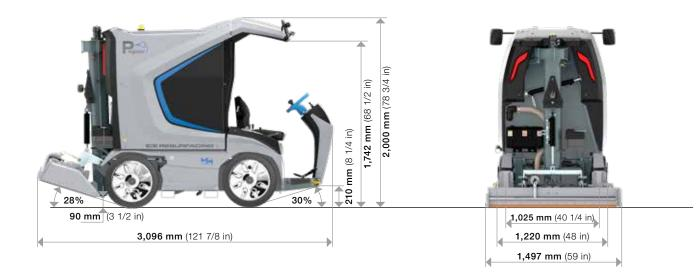


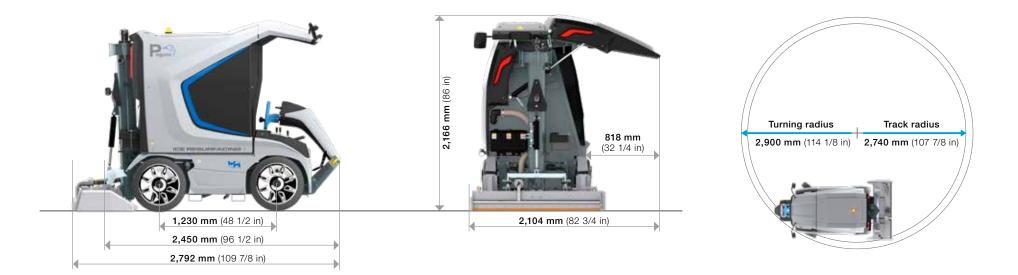


Spare wheel 12"

Diagnostic cable Controller Diagnostic cable BMS

## DIMENSIONS







## WM PINGUINO







### OUR COMMITMENT

#### **User friendliness**

Through the use of top-quality components together with a well-planned design, maintenance work is extremely simple and is reduced to a minimum.





#### **Quality guarantee**

The WM Pinguino is a product which has been developed, built and assembled in house, from start to finish. Only by doing so can we guarantee top quality and punctual delivery times.



#### **Detailed operating instructions**

You can find all information on operation, maintenance and safety in the operating manual.

## The right replacement part, every time

Order your spare parts easily and conveniently from our online portal *Blue Shop:* Our series number and digital image system enable you to find the part you need with just one click.



#### Service and support

Our well-networked, international team of technicians undergo constant training and will be delighted to help you whenever you require assistance.





#### **Series production**

All WM ice technics vehicles are seriesmanufactured. We know exactly which parts have been used in each series run, and can deliver the correct spare parts to you at all times. At the same time, a number of optionals can be retrofitted with minimum effort and maximum precision, even years later.

#### **Quality consciousness**

From the manufacture of individual parts right through to the final quality-control inspection: Every step of the process is carried out and monitored with the utmost of precision. Each and every member of our staff is well-trained in his specialist field, and carries out all tasks conscientiously. This is a great advantage for our customers, who can be sure of receiving a technologically sophisticated product which has been manufactured to the very highest of quality standards.





www.wm-on-ice.com Italy

WM ice technics relies on the following distribution partners in North America:



Autoworq Montreal (Québec) Phone 1-866-973-1333 www.autoworq.com



LSK Enterprises Virginia Beach (VA) Phone 1-757-366-0166 www.lskenterprises.com



**Outdooricerinks.com** Strongsville (OH) Phone 1-440-628-7979 www.outdooricerinks.com

