



₩

Snow tank volume 4.1 m<sup>3</sup> / compacted 5.1 m<sup>3</sup> (145 ft<sup>3</sup> / compacted 180 ft<sup>3</sup>)

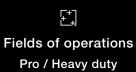
# 333

Water tank volume 1,200 l or 1,400 l or 2,000 l (317 gal or 370 gal or 528 gal) + Snow tank-water tank connection 2,550 l or 2,750 l (673 gal or 726 gal)

#### .....

Blade width

2,300 mm (90 1/2 in) or 2,500 mm (98 1/2 in) Blade change < 60 seconds




## PETROL

### FACTS & FIGURES



Engine	Ford MSG 425 - 2,500 cm <sup>3</sup> (152.5 in <sup>3</sup> )
Power	51.5 kW / 70 HP - 2,600 rpm
Torque	190 Nm (140 lb-ft) - 2,600 rpm
Unloaded weight	3,750 kg (8,267 lbs) – basic outfit
Water tank	1,450 l (383 gal)
	optional 1,600 I (423 gal) or 2,200 I (581 gal)
Snow tank	4.1 m <sup>3</sup> (145 ft <sup>3</sup> ) – compacted 5.1 m <sup>3</sup> (180 ft <sup>3</sup> )
Transmission	Continuously adjustable
	hydraulic all-wheel drive
Fuel tank	<b>52 I</b> (13.7 gal)
Hydraulic oil tank	65 I (17.1 gal)
Speed	<b>0 - 16 km/h</b> (0 - 10 mph)
Tyres	225 / 75 / R16 C
	6 rows of spikes
Wheel rims	8" x 16"





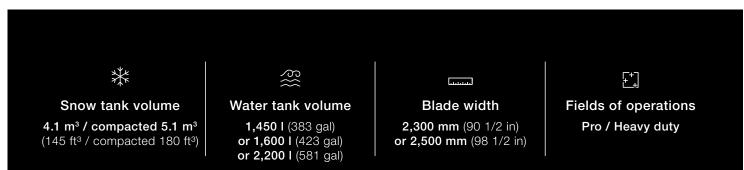
#### STANDARD EQUIPMENT

Cab with heated windshield in safety glass,
windscreen wiper system and interior light
PLC control
7 inch colour display
USB port for installing updates and data exchange
Button for automatic mode: Operations start
automatically in a predefined order
Spring-suspended and height-adjustable driver's
seat (fabric)
Armrest with storage capacity
Power steering
Easily-accessible engine compartment (tiltable)
with cab support
Hydraulic oil cooler
Water and fuel tank made of PE
Function for automatic water filling system with
immobilizer (Acquastop valve as optional)
Coated snow tank
Snow bin & water tank connection
> <b>2,800 I</b> (> 740 gal)

Footbrake and parking brake
Hydraulically driven and swivelling side brush
Board guide pulley
Side mirror, rear
Front headlights, snow bin headlight, side headlight
Flashing warning light
Acoustic signal for reverse drive, snow bin cover
operation, reverse of the screw conveyors and blade
exchange
Proportional water metering
System for water dosing in curves
Planing system made of stainless steel
Constant grinding pressure planing system
Quick-Change-System for fast blade replacement
(< 60 seconds)
2 blades in wooden transport box
(super-light blade - 3.5 kg (6.6 lbs))
2 towels
Scope of delivery-set



In compliance with Suva certification no. E 7139/1.e





www.wm-on-ice.com Italy

WM ice technics relies on the following distribution partners in North America:



Autoworq Montreal (Québec) Phone 1-866-973-1333 www.autoworq.com



LSK Enterprises Virginia Beach (VA) Phone 1-757-366-0166 www.lskenterprises.com



**Outdooricerinks.com** Strongsville (OH) Phone 1-440-628-7979 www.outdooricerinks.com

